0.132%

1.97%

3.40%

MERISTEM

NSEINS10

NSEIND

Meristem Daily Stock Market Report

Thursday, 20-Aug-20

			Today	Previous	%∆
NSE-ASI	↑		25,204.60	25,171.32	0.13%
No of Deals	4		3,055.00	3,108.00	-1.71%
Volume Traded [mn]	4		179.55	180.01	-0.26%
Market Turnover [bn]	1		2.53	1.54	64.42%
Market Capitalization (N'tn)	1		13.16	13.15	0.14%
NSE Sector Indices		Today	WtD	MtD	YtD
NSE 30	1	0.15%	0.19%	1.53%	-9.22%
NSEBNK10	1	0.18%	1.27%	6.25%	-17.05%
NSEFBT10	1	0.52%	0.82%	3.82%	-29.52%
NSEOILG5	->>	0.00%	-1.35%	9.52%	-28.94%

-0.23%

0.03%

4.00%

-0.41%

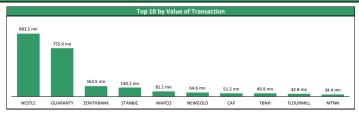
0.02%

4.87%

-3.01%

2.07%

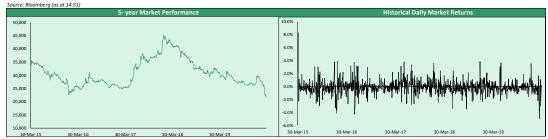
	Top Gainers for the day								
No	Stock	Price	%∆	Year Hi	Year Lo	YtD Returns			
1	INTBREW	3.30	10.00%	9.50	2.75	-65.26%			
2	CUTIX	1.92	9.71%	1.92	1.16	+44.36%			
3	NEIMETH	1.95	9.55%	2.57	0.40	+214.52%			
4	LIVESTOCK	0.60	9.09%	0.70	0.46	+20.00%			
5	FIDSON	3.96	6.74%	4.00	2.21	+27.74%			
6	CHIPLC	0.37	5.71%	0.49	0.25	-5.13%			
7	CAP	16.15	5.56%	27.50	15.40	-32.71%			
8	GLAXOSMITH	5.10	5.15%	8.45	3.45	-16.39%			
9	AFRIPRUD	4.50	5.14%	5.25	3.20	+12.50%			
10	UNITYBNK	0.54	3.85%	0.80	0.40	-15.63%			

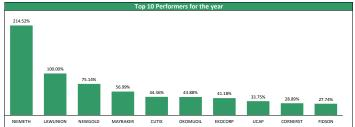


	-181				0.00.0
African & Regional Markets		Today	WtD	YtD	P/E
Ghana	1	0.16%	-1.74%	-18.32%	#N/A N/A
Egypt	1	0.75%	1.97%	-20.07%	11.34x
Nigeria	1	0.13%	0.02%	-6.10%	8.76x
Kenya	1	0.54%	1.62%	-20.94%	8.20x
South Africa	4	-1.90%	-3.01%	-0.65%	18.14x
Frontier Market	4	-0.54%	0.56%	-19.67%	16.89x
Emerging Market	4	-0.50%	0.57%	-1.37%	19.30x
Developed Market	1	0.35%	0.82%	-5.99%	33.44x









Contact Information

Brokerage Services	Capital	Wealth Management	Research	Registrars	Group Business Development	Client Services
topeoludimu@meristemng.com	senamijohnson@meristemng.com	sulaimanadedokun@meristemwealth.com	research@meristemng.com	muboolasoko@meristemregistrars.com	saheedbashir@mersitemng.com	omosolapeakinpelu@meristemng.com
+234 905 569 0627	+234 806 011 0856	+234 803 301 3331	+234 810 349 0203	+234 803 324 7996	+234 802 454 6575	+234 803 694 3034
abisoyeoludipe@meristemng.com	seunlijofi@meristemng.com	damilolahassan@meristemng.com	ahmedjinad@meristemng.com	martinaosague@meristemregistrars.com	Ifeomaogalue@meristemng.com	blessingogwuche@meristemng.com
+234 708 000 7861	+234 808 536 5766	+234 803 613 9123	+234 809 187 8917	+234 802 303 1783	+234 802 394 2967	+234 706 896 5173
contact@meristemng.com						

IMPORTANT INFORMATION: DISCLAIMER

Meristem Securities Limited ("Meristem") equity reports and its attendant recommendations are prepared based on publicly available information and are meant for general information purposes only and it may not be reproduced or distributed to any other person. All reasonable care has been taken to ensure that the information contained herein is not misleading or untrue at the time of publication; Meristem and any of its associated or subsidiary companies or the employees thereof cannot be held responsible for any loss sufficient or the previous of the subsidiary companies or the employees thereof cannot be held responsible for any loss sufficient or the previous of the subsidiary companies or the employees thereof cannot be held responsible for any loss sufficient or the previous of the subsidiary companies or the employees thereof cannot be held responsible for any loss sufficient or the previous of the previous of the subsidiary companies or the employees thereof cannot be held responsible for any loss sufficient or the previous of the p

Meristem and any of its associated or subsidiary companies or the employees thereof cannot be held responsible for any loss suffered by relying on the said information as earlier stated, is based on publicly available information, analysts' estimates and opinions and is meant for general information purposes and should not be construed as an offer to buy or sell or a solicitation of an offer to buy or sell securities or any financial instruments. The value of any investment is subject to fluctuations, i.e. may fall and risk performance is no guide to the future. The rate of exchange between currencies may cause the value of investment to increase or diminish. Hence investors may not get back the full value of their original investment. Meristem Securities is registered with the Securities is a 12A for forman Williams Stock Exchange (the NSE). Meristems Performance is no guide to the future. The rate of exchange (the NSE) is desirated for forman Williams Stock Exchange (the NSE). Meristems Performance is no guide to the future. The rate of exchange the wave in the support of the future of the future. The rate of exchange the value of investment to increase or diminish. Hence investors may not get back the full value of their original investment. Meristem sections are supported in the future. The rate of exchange (the NSE) is desirated for the future. The rate of exchange the value of investment to increase or diminish. Hence investors may not get back the full value of their original investment. Meristem sections are supported in the future. The rate of exchange the value of investment to increase or diminish. Hence investors may not get back the future of the future. The rate of exchange the value of investment to increase or diminish. Hence investors may not get back the future of the future. The rate of exchange the value of their original investment is supported in the future. The rate of exchange the value of their original investment is supported in the future. The rate of exchange the value of their origi

© Meristem Securities Limited 2020