

Meristem Daily Stock Market Report

Monday, 14-Sep-20

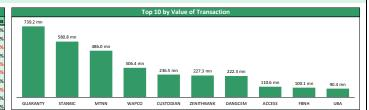
| | | Today | Previous | 9 |
|------------------------------|----------|-----------|-----------|------|
| NSE-ASI | ↑ | 25,605.59 | 25,591.95 | 0.05 |
| No of Deals | 1 | 3,567 | 3,239 | 10 |
| Volume Traded [mn] | 1 | 257.03 | 212.73 | 2: |
| Market Turnover [bn] | 1 | 3.32 | 2.28 | 46 |
| Market Capitalization (N'tn) | 1 | 13.358 | 13.351 | 0.05 |

| NSE Sector Indices | | Today | WtD | MtD | ١ |
|--------------------|---|--------|-------|--------|-----|
| NSE 30 | • | -2.88% | -2.9% | -21.2% | -23 |
| NSEBNK10 | 4 | -3.62% | -3.6% | -24.4% | -33 |
| NSEFBT10 | 4 | -0.92% | -0.9% | -29.3% | -45 |
| NSEOILG5 | • | 1.77% | 1.8% | -8.0% | -18 |
| NSEINS10 | • | -0.52% | -0.5% | 1.0% | -6 |
| NSEIND | 1 | 0.01% | 0.0% | -14.3% | -3 |
| NSE-ASI | • | -2.43% | -2.4% | -18.6% | -20 |

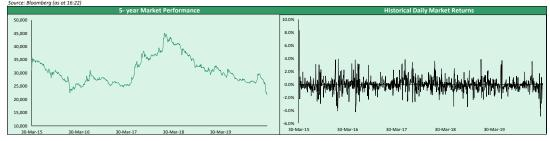
| African & Regional Markets | | Today | WtD | YtD | P/E |
|----------------------------|---|--------|-------|--------|----------|
| Ghana | 4 | -0.05% | 0.0% | -4.3% | #N/A N/A |
| Egypt | 4 | -2.45% | -3.9% | -31.8% | 7.9x |
| Nigeria | 4 | -2.43% | -2.4% | -20.5% | 6.3x |
| Kenya | 1 | 1.90% | 1.9% | -22.0% | 8.6x |
| South Africa | 1 | 1.32% | 1.3% | -14.7% | 12.3x |
| Frontier Market | 4 | -1.63% | 0.0% | -32.3% | 9.5x |
| Emerging Market | 4 | -1.03% | 0.0% | -24.4% | 11.9x |
| Developed Market | 4 | -0.78% | 0.0% | -23.9% | 14.7x |

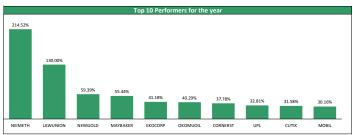
| | Top Gainers for the day | | | | | | |
|----|-------------------------|-------|-------|---------|---------|-------------|--|
| No | Stock | Price | %∆ | Year Hi | Year Lo | YtD Returns | |
| 1 | NEIMETH | 1.95 | 9.55% | 2.57 | 0.40 | +214.52% | |
| 2 | ROYALEX | 0.30 | 7.14% | 0.33 | 0.20 | +0.00% | |
| 3 | CHIPLC | 0.31 | 6.90% | 0.49 | 0.25 | -20.51% | |
| 4 | REGALINS | 0.24 | 4.35% | 0.25 | 0.20 | +20.00% | |
| 5 | JAIZBANK | 0.60 | 3.45% | 0.75 | 0.39 | -3.23% | |
| 6 | WAPCO | 13.05 | 1.95% | 17.60 | 8.95 | -14.71% | |
| 7 | LAWUNION | 1.15 | 1.77% | 1.22 | 0.50 | +130.00% | |
| 8 | FIDELITYBK | 1.79 | 1.70% | 2.37 | 1.53 | -12.68% | |
| 9 | LIVESTOCK | 0.60 | 1.69% | 0.70 | 0.46 | +20.00% | |
| 10 | AIICO | 0.88 | 1.15% | 1.18 | 0.67 | +22.22% | |

| | Top Losers for the day | | | | | | | |
|----|------------------------|-------|--------|---------|---------|-------------|--|--|
| No | Stock | Price | %∆ | Year Hi | Year Lo | YtD Returns | | |
| 1 | INTBREW | 3.20 | -8.57% | 9.50 | 2.75 | -66.32% | | |
| 2 | UAC-PROP | 0.87 | -8.42% | 1.08 | 0.74 | -13.00% | | |
| 3 | FCMB | 2.03 | -7.73% | 2.26 | 1.45 | +9.73% | | |
| 4 | FIDSON | 3.50 | -5.41% | 4.00 | 2.21 | +12.90% | | |
| 5 | JAPAULOIL | 0.20 | -4.76% | 0.30 | 0.20 | +0.00% | | |
| 6 | CORNERST | 0.62 | -4.62% | 0.69 | 0.45 | +37.78% | | |
| 7 | UCAP | 3.00 | -2.60% | 3.54 | 1.90 | +25.00% | | |
| 8 | TRANSCORP | 0.60 | -1.64% | 1.09 | 0.56 | -39.39% | | |
| 9 | STANBIC | 39.50 | -1.25% | 42.50 | 23.85 | -3.66% | | |
| 10 | ETI | 4.15 | -1.19% | 8.00 | 3.90 | -36.15% | | |









Contact Information

| Brokerage Services | Capital | Wealth Management | Research | Registrars | Group Business Development | Client Services |
|-------------------------------|------------------------------|-------------------------------------|---------------------------|--------------------------------------|-----------------------------|----------------------------------|
| topeoludimu@meristemng.com | senamijohnson@meristemng.com | sulaimanadedokun@meristemwealth.com | research@meristemng.com | muboolasoko@meristemregistrars.com | saheedbashir@mersitemng.com | omosolapeakinpelu@meristemng.com |
| +234 905 569 0627 | +234 806 011 0856 | +234 803 301 3331 | +234 810 349 0203 | +234 803 324 7996 | +234 802 454 6575 | +234 803 694 3034 |
| abisoyeoludipe@meristemng.com | seunlijofi@meristemng.com | damilolahassan@meristemng.com | ahmedjinad@meristemng.com | martinaosague@meristemregistrars.com | Ifeomaogalue@meristemng.com | blessingogwuche@meristemng.com |
| +234 708 000 7861 | +234 808 536 5766 | +234 803 613 9123 | +234 809 187 8917 | +234 802 303 1783 | +234 802 394 2967 | +234 706 896 5173 |
| contact@meristemng.com | | | | | | |
| | | | | | | |
| | | | | | | |

IMPORTANT INFORMATION: DISCLAIMER

Meristem Securities Limited ("Meristem") equity reports and its attendant recommendations are prepared based on publicly available information and are meant for general information purposes only and it may not be reproduced or distributed to any other person. All reasonable care has been taken to ensure that the information contained herein is not misleading or untrue at the time of publication; Meristem can neither guarantee its accuracy nor completeness as they are an expression of our analysts' views and opinions.

Meristem and any of its associated or subsidiany companies or the employees thereof cannot be held responsible for any loss suffered by relying on the said information as earlier stated, is based on publicly available information, analysts' estimates and opinions and is meant for general information purposes and should not be construed as an offer to buy or sell or a solicitation of an offer to buy or sell securifies or any financial instruments. The value of any investment is subject to fluctuations, i.e. may fall and rise. Past performance is no guide to the future. The rate of exchange between currencies may cause the value of investment to increase or diminish. Hence investors may not get back the full value of their original investment. Meristem Securities is registered with the Securities is registered with the securities is registered with the securities is registered of the set at 24 Novina Mellians Street, South West, I. (Novi, Lagos, Nigera, Websties: www.mack, Websties: www.mack,

© Meristem Securities Limited 2020