MERISTEM

NSEFBT10 NSEOILG5

NSEINS10

NSEIND

Meristem Daily Stock Market Report

Wednesday, 30-Sep-20

| | | | Today | Previous | % |
|------------------------------|---|--------|-----------|-----------|--------|
| NSE-ASI | 1 | | 26,837.42 | 26,611.96 | 0.85 |
| No of Deals | • | | 4,046.00 | 4,681.00 | -13.57 |
| Volume Traded [mn] | • | | 322.77 | 413.10 | -21.87 |
| Market Turnover [bn] | • | | 4.04 | 4.53 | -10.80 |
| Market Capitalization (N'tn) | 1 | | 14.03 | 13.91 | 0.86 |
| NSE Sector Indices | | Today | WtD | MtD | Yti |
| NSE 30 | 1 | 0.97% | 2.25% | 6.80% | -2.46 |
| | | 4 000/ | 0.0407 | 6.0707 | 40.00 |

-1.66%

0.94%

0.31%

1.40%

-1.06%

2.55%

2.38%

2.78%

6.30%

3.04%

5.48%

6.07%

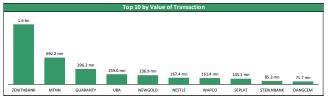
-23.45%

-25.01%


10.32%

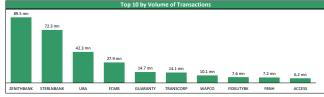
10.99%

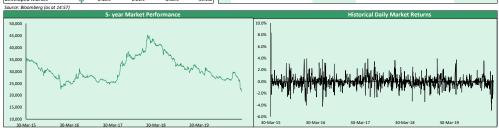
| Top Gainers for the day | | | | | | | | |
|-------------------------|-----------|-------|--------|---------|---------|-------------|--|--|
| No | Stock | Price | %∆ | Year Hi | Year Lo | YtD Returns | | |
| 1 | TOTAL | 88.00 | 10.00% | 117.00 | 79.10 | -20.65% | | |
| 2 | CHAMPION | 0.89 | 9.88% | 0.99 | 0.71 | -6.32% | | |
| 3 | OANDO | 2.23 | 9.85% | 3.99 | 1.89 | -44.11% | | |
| 4 | AIICO | 0.79 | 9.72% | 1.18 | 0.67 | +9.72% | | |
| 5 | CHIPLC | 0.37 | 8.82% | 0.49 | 0.25 | -5.13% | | |
| 6 | INTBREW | 3.90 | 8.33% | 9.50 | 2.75 | -58.95% | | |
| 7 | WAPCO | 16.00 | 6.31% | 17.60 | 8.95 | +4.58% | | |
| 8 | MBENEFIT | 0.21 | 5.00% | 0.24 | 0.20 | +5.00% | | |
| 9 | BUACEMENT | 40.40 | 4.80% | 44.00 | 29.40 | +15.43% | | |
| 10 | UACN | 6.35 | 4.10% | 11.05 | 5.40 | -26.16% | | |
| | | | | | | | | |

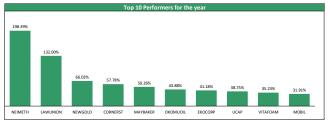


| African & Regional Markets | | Today | WtD | YtD | P/E |
|----------------------------|----------|--------|--------|---------|----------|
| Ghana | 1 | 0.02% | 1.22% | -17.73% | #N/A N/A |
| Egypt | 1 | 0.02% | 0.71% | -21.29% | 11.45> |
| Nigeria | 4 | 0.85% | 1.97% | -0.02% | 9.46 |
| Kenya | • | -0.06% | -0.26% | -15.87% | 9.19> |
| South Africa | 4 | -0.17% | 1.54% | -1.92% | 22.07> |
| Frontier Market | • | -0.81% | -0.81% | -19.76% | 16.93> |
| Emerging Market | • | -0.10% | 0.91% | -4.12% | 19.75 |
| Developed Market | A | 0.10% | 2.01% | -8.30% | 35.15x |









Contact Information

| Brokerage Services | Capital | Wealth Management | Research | Registrars | Group Business Development | Client Services |
|-------------------------------|------------------------------|--|---------------------------|--------------------------------------|-----------------------------|--------------------------------|
| topeoludimu@meristemng.com | senamijohnson@meristemng.com | sulaimanadedokun@meristemng.com | research@meristemng.com | muboolasoko@meristemregistrars.com | saheedbashir@mersitemng.com | adefemitaiwo@meristemng.com |
| +234 905 569 0627 | +234 806 011 0856 | +234 803 301 3331 | +234 810 349 0203 | +234 803 324 7996 | +234 802 454 6575 | +234 803 798 3762 |
| abisoyeoludipe@meristemng.com | seunlijofi@meristemng.com | funmilolaadekola-daramola@meristemng.com | ahmedjinad@meristemng.com | martinaosague@meristemregistrars.com | Ifeomaogalue@meristemng.com | blessingogwuche@meristemng.com |
| +234 708 000 7861 | +234 808 536 5766 | +234 803 355 0008 | +234 809 187 8917 | +234 802 303 1783 | +234 802 394 2967 | +234 706 896 5173 |
| contact@meristemng.com | | | | | | |
| | | | | | | |
| | | | | | | |

IMPORTANT INFORMATION: DISCLAIMER

Meristem Securities Limited ("Meristem") equity reports and its attendant recommendations are prepared based on publicly available information and are meant for general information purposes only and it may not be reproduced or distributed to any other person. All reasonable care has been taken to ensure that the information contained herein is not misleading or untrue at the time of public and the produced or distributed to any other person. All reasonable care has been taken to ensure that the information contained herein is not misleading or untrue at the time of public and the produced or distributed to any other person. All reasonable care has been taken to ensure that the information contained herein is not misleading or untrue at the time of public and the produced or distributed to any other person. All reasonable care has been taken to ensure that the information contained herein is not misleading or untrue at the time of public and the produced or distributed to any other person. All reasonable care has been taken to ensure that the information contained herein is not misleading or untrue at the time of public and the produced or distributed to any other person. All reasonable care has been taken to ensure that the information contained herein is not misleading or untrue at the time of public and the produced or distributed to any other person. All reasonable care has been taken to ensure that the information contained herein is not misleading or untrue at the time of public and the produced or distributed to any other person. All reasonable care has been taken to ensure that the information contained herein is not misleading or untrue at the time of public and the produced or distributed to any other person. All reasonable care has been taken to ensure that the information purposes and the information purposes and the public and the public

Meristem and any of lits associated or subsidiary companies or the employees thereof cannot be held responsible for any loss suffered by relying on the said information as senifer stated, is based on publicly available information, analysts' estimates and opinions and is meant for general information purposes and should not be construed as an offer to buy or sell or a solicitation of an offer to buy or sell securities or any financial instruments. The value of investment is subject to fluctuations, i.e. may fall and rise. Past performance is no guide to the future. The rate of exchange between currencies may cause the value of investment to increase or diminish. Hence investors may not get back the full value of their original investment. Meristem Securities is registered with the Securities and Exchange(SEC) and is also a member of The Nigerian Stock Exchange (The MSE). Menistem Securities' registered office is a 124 Norman Williams Street, South West, Kloyi, Lagos, Nigeria. Website: www.meristeming.com; Earlier investments and can be a supported by the securities and Exchange (The MSE). Menistem Securities' registered office is a 124 Norman Williams Street, South West, Kloyi, Lagos, Nigeria. Website: www.meristeming.com; Earlier investments and south of the securities and exchange (The MSE). Menistem Securities' registered office is a 124 Norman Williams Street, South West, Kloyi, Lagos, Nigeria. Website: www.meristeming.com; Earlier investments and exchange (The MSE). Menistem Securities' registered office is a 124 Norman Williams Street, South West, Kloyi, Lagos, Nigeria. Website: www.meristeming.com; Earlier investments and can be a support to the securities and exchange (The MSE). Menistem Securities' registered office is a 124 Norman Williams Street, South West, Kloyi, Lagos, Nigeria. Website: www.meristeming.com; Earlier investments and securities and exchange (The MSE). Menistem Securities' registered office is a 124 Norman Williams Street, South West, Royi, Lagos, Nigeria. Website www.meristeming.com;

© Meristem Securities Limited 2020