0.182%

MERISTEM

Meristem Daily Stock Market Report

Wednesday, 02-Sep-20

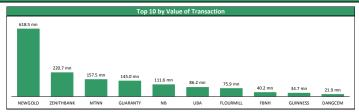
			Today	Previous	%∆
NSE-ASI	1		25,460.00	25,413.76	0.18%
No of Deals	1		3,408.00	3,221.00	5.81%
Volume Traded [mn]	4		181.32	1,073.83	-83.11%
Market Turnover [bn]	4		1.12	2.10	-46.71%
Market Capitalization (N'tn)	1		13.28	13.26	0.18%
NSE Sector Indices		Today	WtD	MtD	YtD
NSE 30	介	0.23%	0.70%	0.59%	-8.13%
NICEDNIV10		0.36%	0.67%	1 /12%	-17.06%

Market Capitalization (N'tn)	1		13.28	13.26	0.18%
ISE Sector Indices		Today	WtD	MtD	YtD
SE 30	1	0.23%	0.70%	0.59%	-8.13%
SEBNK10	1	0.36%	0.67%	1.43%	-17.06%
SEFBT10	1	0.55%	1.41%	1.43%	-26.96%
ISEOILG5	•	-0.19%	1.79%	-0.19%	-27.36%
ISEINS10	•	-0.93%	-0.90%	-0.29%	4.29%
SEIND	1	0.00%	0.43%	-0.12%	4.52%
ISE-ASI	1	0.18%	0.60%	0.52%	-5.15%

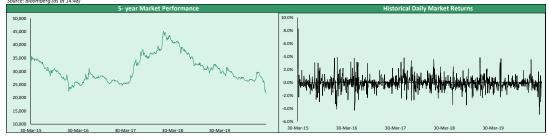
African & Regional Markets		Today	WtD	YtD	P/E
Ghana	4	-0.69%	-1.15%	-19.11%	#N/A N/A
Egypt	4	-0.18%	-2.17%	-19.68%	11.61x
Nigeria	1	0.18%	0.60%	-5.15%	8.94x
Kenya	1	0.53%	1.63%	-15.27%	9.44x
South Africa	1	0.62%	0.39%	1.44%	19.82x
Frontier Market	1	0.54%	0.86%	-18.13%	17.34x
Emerging Market	1	1.68%	-0.14%	0.48%	20.35x
Developed Market	4	-0.37%	-0.42%	-6.58%	35.25x

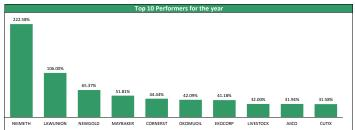
	Top Gainers for the day								
No	Stock	Price	%∆	Year Hi	Year Lo	YtD Returns			
1	CORNERST	0.65	8.33%	0.69	0.45	+44.44%			
2	UNIONDAC	0.27	8.00%	0.32	0.20	+22.73%			
3	REGALINS	0.24	4.35%	0.24	0.20	+20.00%			
4	STERLNBANK	1.25	4.17%	2.04	0.99	-37.19%			
5	TRANSCORP	0.59	3.51%	1.09	0.56	-40.40%			
6	ROYALEX	0.31	3.33%	0.33	0.20	+3.33%			
7	FIDELITYBK	1.81	2.84%	2.37	1.53	-11.71%			
8	STANBIC	37.50	2.74%	42.50	23.85	-8.54%			
9	NB	40.00	2.56%	59.00	22.00	-32.20%			
10	UBN	5.10	2.00%	7.60	5.00	-15.00%			

	Top Losers for the day							
5	No	Stock	Price	%∆	Year Hi	Year Lo	YtD Returns	
_	1	ACADEMY	0.27	-10.00%	0.37	0.27	-27.03%	
	2	MANSARD	1.67	-9.24%	2.14	1.44	-15.66%	
	3	UAC-PROP	0.84	-8.70%	1.08	0.74	-16.00%	
c	4	GLAXOSMITH	4.85	-4.90%	8.45	3.45	-20.49%	
c	5	JAPAULOIL	0.21	-4.55%	0.30	0.20	+5.00%	
c	6	VITAFOAM	5.50	-3.68%	6.00	3.95	+25.00%	
4	7	FCMB	2.10	-2.33%	2.20	1.45	+13.51%	
c	8	OANDO	2.30	-2.13%	3.99	1.89	-42.36%	
c	9	WAPCO	12.00	-1.64%	17.60	8.95	-21.57%	
¢	10	UBA	6.45	-1.53%	8.90	4.40	-9.79%	









Contact Information

Brokerage Services	Capital	Wealth Management	Research	Registrars	Group Business Development	Client Services
topeoludimu@meristemng.com	senamijohnson@meristemng.com	sulaimanadedokun@meristemng.com	research@meristemng.com	muboolasoko@meristemregistrars.com	saheedbashir@mersitemng.com	adefemitaiwo@meristemng.com
+234 905 569 0627	+234 806 011 0856	+234 803 301 3331	+234 810 349 0203	+234 803 324 7996	+234 802 454 6575	+234 803 798 3762
abisoyeoludipe@meristemng.com	seunlijofi@meristemng.com	funmilolaadekola-daramola@meristemng.com	ahmedjinad@meristemng.com	martinaosague@meristemregistrars.com	Ifeomaogalue@meristemng.com	blessingogwuche@meristemng.com
+234 708 000 7861	+234 808 536 5766	+234 803 355 0008	+234 809 187 8917	+234 802 303 1783	+234 802 394 2967	+234 706 896 5173
contact@meristemng.com						

IMPORTANT INFORMATION: DISCLAIMER

Meristem Securities Limited ("Meristem") equity reports and its attendant recommendations are prepared based on publicly available information and are meant for general information purposes only and it may not be reproduced or distributed to any other person. All reasonable care has been taken to ensure that the information contained herein is not misleading or untrue at the time of publication; Meristem and any of its associated or subsidiary companies or the employees thereof cannot be held responsible for any loss sufficient or the previous of the subsidiary companies or the employees thereof cannot be held responsible for any loss sufficient or the previous of the subsidiary companies or the employees thereof cannot be held responsible for any loss sufficient or the previous of the subsidiary companies or the employees thereof cannot be held responsible for any loss sufficient or the previous of the previous of the subsidiary companies or the employees thereof cannot be held responsible for any loss sufficient or the previous of the p

Meristem and any of its associated or subsidiary companies or the employees thereof cannot be held responsible for any loss suffered by relying on the said information as earlier stated, is based on publicly available information, analysts' estimates and opinions and is meant for general information purposes and should not be construed as an offer to buy or sell or a solicitation of an offer to buy or sell securities or any financial instruments. The value of any investment is subject to fluctuations, i.e. may fall and it expends to the full value of their original investment. He full value of their original investment is subject to fluctuations, i.e. may fall and its as member of The Nigerian Stock Exchange (The NSE). Meristem Securities' registered office is at 124 Norman Williams Street, South West, Ikoyi, Lagos, Nigeria. Website: www.emeristemng.com; Email: research@meristemng.com.

© Meristem Securities Limited 2020