

What Moved the Markets this Week?

Top Losers

ALEX

MRS

GUINNESS

UNITYBNI

MBENEFIT

The Nigerian equities market maintained its bearish posture although bargain hunting activities were quite noticeable. The AI Share Index was down 13bps WoW to 38,866.39pts, while the year-to-date return declined to -3.49% (vs. -3.33% at the end of the previous week). The mood across sectors was largely bearish as only the consumer goods index (NSEFBT10) recorded positive returns (1.12%) at the close of the week. JAPAULGOLD (+53.66%) emerged as the week's top gainer, while MBENEFIT (-15.22%) was the biggest loser.

The Securities and Exchange Commission issued a statement during the week against the proliferation of unregistered online platforms that facilitate the trading of foreign securities not listed on any Exchange in Nigeria. The regulator also warned capital market operators against collaborating with such platforms.

Bearish sentiment returned to the secondary market for T-bills this week as average yield rose to 4.11% from 3.74% last week.

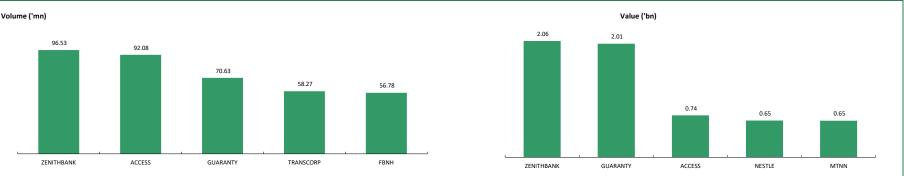
Nigeria | April 09, 2021

Marbet Derformance

MULKEL FEI DIMUNU	<u>c</u>		
Equities	This Week	Previous Week	%Δ
NSEASI	38,866.39	38,916.74	-0.13%
Volume ('bn)	0.89	1.44	-38.61%
Value ('bn)	9.19	17.41	-47.19%
Mkt. Cap.	20.34	20.36	-0.13%
Market Breadth	0.88	1.88	
Sectoral Indices	WtD	MtD	YtD
NSEBNK10	-2.53%	-5.79%	-11.38%
NSEFBT10	1.12%	2.41%	-3.02%
NSEIND	-0.66%	-0.76%	-8.62%
NSEINS10	-1.49%	-1.30%	6.53%
NSEOILG5	-0.31%	-0.09%	17.44%

Market Outliers Top Gainers CUTIX 10.29% CHIPLC 12.50% ROYALEX 20.00% LINKASSURE 21.21% JAPAULGOLD 53.66%

Weekly Trading Activity



Weekly Currency Watch

	This Week	Previous Week	%Δ
I & E (per USD)	409.00	409.30	0.07%
Official (Per USD)	379.00	379.00	0.00%
Parallel (per USD)	485.00	485.00	0.00%
<u>Bond Yields</u>			
Bond Yields	This Week	Previous Week	%Δ
l	This Week 4.14%	Previous Week 2.04%	<mark>%∆</mark> 2.10%
Bond Yields 1YR 3YR			
1YR	4.14%	2.04%	2.10%
lyr yyr	4.14% 7.67%	2.04% 8.65%	2.10% -0.97%

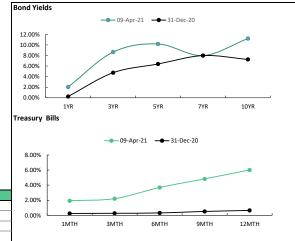
11.20%

	This Week	Previous
OBB	12.25%	30.00%
OVN	12.50%	32.50%
Average	12.38%	31.25%

Treasury Bills Yields

	This Week	Previous
1MTH	1.82%	1.93%
ЗМТН	2.21%	2.21%
6MTH	3.78%	3.69%
9MTH	5.72%	4.84%
12MTH	7.00%	6.01%

Fixed Income Monitor



In Other Markets

10YR

20YF

	Nigeria	Ghana	Egypt	Kenya	South Africa	Frontier	Emerging	Developed
Today	-0.03%	0.01%	0.74%	0.52%	0.14%	0.08%	0.34%	0.46%
WtD	-0.13%	1.86%	0.00%	-1.30%	-0.13%	2.00%	0.38%	1.76%
YtD	-3.49%	16.26%	-4.99%	4.26%	13.03%	-3.71%	4.03%	5.36%
P/E	13.92x	15.84x	11.25x	12.05x	26.53x	21.98x	24.15x	41.45x

-0.01%

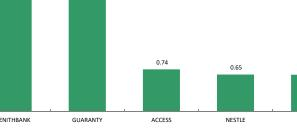
Contact Information

Investment Research research@meristemng.com

Meristem Research can also be accessed on the following platforms: Meristem Research portal: meristem.com.ng/rhub Bloomberg: MERI <GO> Capital IQ: www.capitaliq.com ISI Emerging Markets: www.securities.com/ch.html?pc=NG

11.19%

Reuters: www.thomsonreuters.com FactSet: www.factset.com



-12.39%

-14.679

-15.2

curities Limited ("Meristem") equity reports and its attendant recommendations are prepared based on publicly available information and are meant for general information purposes only and it may not be reproduced or distributed to any other person. All reasonable care has been taken to ensure that the information contained herein is not misleading or untrue at the time of publication; Meristem can neither guarantee its accuracy nor completeness as they are an expression of our analysts' views and opinions.

Meristem and any of its associated or subsidiary companies or the employees thereof cannot be held responsible for any loss suffered by relying on the said information as this information as earlier stated, is based on publicly available information, analysts' estimates and opinions and is meant for general information purposes and should not be construed as an offer to buy or sell or a solicitation of an offer to buy or sell securities or any financial instruments. The value of any investment is subject to fluctuations, i.e. may fall and rise. Past performance is no guide to the future. The rate of exchange between currencies may cause the value of investment to increase or diminish. Hence investors may not get back the full value of their original investment. Meristem Securities is registered with the Securities and Exchange (SEC) and is also a member of The Nigerian Stock Exchange (The NSE). Meristem Securities' registered office is at 124 Norman Williams Street, South West, Ikoyi, Lagos, Nigeria. Website: www.meristemng.com; Email: research@meristemng.com. @ Meristem Securities Limited 2020.