Meristem Daily Stock Market Report

Thursday, 02-Dec-21

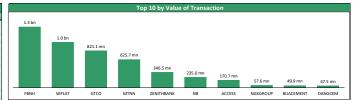
		Today	Previous	% <i>L</i>
NGXASI	•	42,247.98	42,463.16	-0.519
No of Deals	•	4,706.00	3,891.00	20.959
Volume Traded [mn]	•	324.01	335.47	-3.419
Market Turnover [bn]	4	5.29	3.55	49.029
Market Capitalization (N'tn)	•	22.04	22.16	-0.519

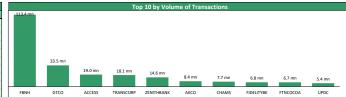
NSE Sector Indices		Today	WtD	MtD	YtD
NGX30	•	-0.52%	-2.89%	-2.77%	3.52%
NGXBNK	•	-1.18%	-2.23%	-2.31%	-2.86%
NGXCNSMRGDS	•	0.08%	-0.50%	-0.06%	-4.62%
NGXOILGAS	•	-3.51%	-4.55%	-3.63%	53.95%
NGXINS	•	-2.24%	0.96%	-1.49%	-2.46%
NGXINDUSTR	•	-0.10%	-0.10%	-0.07%	6.79%
NGX-ASI	•	-0.51%	-2.45%	-2.31%	4.91%

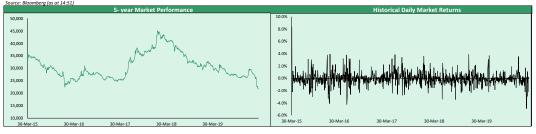
African & Regional Markets		Today	WtD	YtD	P/E
Ghana	-	0.00%	-0.57%	46.63%	5.9x
Egypt	Ψ.	-0.89%	-0.99%	4.36%	8.5x
Nigeria	•	-0.51%	-2.45%	4.91%	10.1x
Kenya	•	-0.59%	-1.54%	6.66%	12.0x
South Africa	Ψ.	-0.42%	3.33%	19.34%	11.8x
Frontier Market	•	-0.42%	-0.81%	1.17%	16.1x
Emerging Market	4	1.19%	0.30%	-4.99%	14.0x
Developed Market	1	1.86%	0.36%	5.48%	17.0x

	Top Gainers for the day							
No	Stock	Price	%∆	Year Hi	Year Lo	YtD Returns		
1	MEYER	0.22	10.00%	0.62	0.20	-56.00%		
2	NEM	2.05	7.33%	2.69	1.72	+14.53%		
3	ROYALEX	0.54	5.88%	0.83	0.23	+107.69%		
4	JAPAULGOLD	0.40	5.26%	1.52	0.38	-35.48%		
5	CHAMS	0.22	4.76%	0.30	0.20	-4.35%		
6	SOVRENINS	0.24	4.35%	0.36	0.20	+20.00%		
7	MBENEFIT	0.26	4.00%	0.55	0.25	-3.70%		
8	UNITYBNK	0.53	3.92%	0.75	0.50	-17.19%		
9	TRANSCORP	0.99	3.13%	1.28	0.78	+10.00%		
10	CUTIX	2.89	2.85%	6.40	1.81	+25.65%		
10	CUTIX	2.89	2.85%	6.40	1.81			

Ι.									
Ш		Top Losers for the day							
J	No	Stock	Price	%∆	Year Hi	Year Lo	YtD Returns		
_	1	BOCGAS	9.45	-10.00%	15.12	7.70	-1.25%		
	2	UPDC	0.90	-9.09%	2.01	0.90	+13.92%		
c	3	TRANSEXPR	0.81	-8.99%	1.10	0.72	+12.50%		
c	4	MANSARD	2.10	-7.89%	2.99	0.83	+100.00%		
c	5	AIICO	0.76	-7.32%	1.59	0.59	-32.74%		
c	6	CORNERST	0.52	-7.14%	0.81	0.48	-11.86%		
c	7	REDSTAREX	3.17	-6.76%	3.67	3.00	-7.58%		
c	8	SEPLAT	650.00	-6.47%	770.00	402.30	+61.57%		
c	9	GLAXOSMITH	5.95	-6.30%	7.25	5.95	-13.77%		
c	10	JAIZBANK	0.64	-5.88%	0.75	0.55	-3.03%		









Contact Information

Brokerage Services	Capital	Wealth Management	Research	Registrars	Group Business Development	Client Services
topeoludimu@meristemng.com	rasakisalawu@meristemng.com	sulaimanadedokun@meristemng.com	research@meristemng.com	muboolasoko@meristemregistrars.com	saheedbashir@mersitemng.com	adefemitaiwo@meristemng.com
+234 905 569 0627	+234 806 022 9889	+234 803 301 3331	+234 810 349 0203	+234 803 324 7996	+234 802 454 6575	+234 803 798 3762
isaaconaolapo@meristemng.com	seunlijofi@meristemng.com	funmilolaadekola-daramola@meristemng.com	ahmedjinad@meristemng.com	martinaosague@meristemregistrars.com	Ifeomaogalue@meristemng.com	blessingogwuche@meristemng.com
+234 803 234 8275	+234 808 536 5766	+234 805 498 4522	+234 809 187 8917	+234 802 303 1783	+234 802 394 2967	+234 706 896 5173
contact@meristemng.com						

IMPORTANT INFORMATION: DISCLAIMER

Meristem Securities Limited ("Meristem") equity reports and its attendant recommendations are prepared based on publicly available information and are meant for general information purposes only and it may not be reproduced or distributed to any other person. All reasonable care has been taken to ensure that the information contained herein is not misleading or untrue at the time of publication; Meristem and are prepared based on publicly available information contained herein is not misleading or untrue at the time of publication; Meristem and publication; Meristem and principles are not prepared based on publicly available information purposes. Can neither guarantee its accuracy nor completeness as they are an expression of our analysts' views and opinions.

Meristem and any of its associated or subsidiary companies or the employees thereof cannot be held responsible for any loss suffered by relying on the said information as earlier stated, is based on publicly available information, analysts' estimates and opinions and is meant for general information purposes and should not be construed as an offer to buy or sell or a solicitation of an offer to buy or sell or a solicitation of an offer to buy or sell or a solicitation. In the securities of any financial instruments. The value of any investment is subject to fluctuations, i.e. may fall and rise. Past performance is no guide to the future. The rate of exchange between currencies may are used the value of investment to increase or diminish. Hence investors may not get back the full value of their original investment. Meristem Securities' registered with the Securities and Exchange (SEC) and to so a member of the Neigena Stock beckmade (Plan NE), Meristered office is at 124 Norman Williams Street, Scouth West, Livey, Lagox, Nigeria, Tesserch@meristemmg.com.

And is also a member of the Neigena Stock beckmade (Plan NE). Meristered office is at 124 Norman Williams Street, Scouth West, Livey, Lagox, Nigeria, Neigena Stock beckmade (Plan NE). The second provided in the secon

© Meristem Securities Limited 2021