## MERISTEM Meristem Daily Stock Market Report

## Wednesday, 26-Oct-22

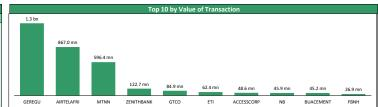
		Today	Previous	%∆
NGXASI	Φ.	44,859.78	44,788.14	0.16%
No of Deals		N/A	N/A	
Volume Traded [mn]	₩	93.51	159.21	-41.26%
Market Turnover [bn]	4	3.38	2.73	23.98%
Market Capitalization (N'tn)	4	24.43	24.39	0.16%

NGX Indices		Today	WtD	MtD	Ytl
NGX30	4	0.13%	1.13%	-7.31%	-5.98
NGXBNK	•	-0.93%	-0.81%	-1.18%	-7.72
NGXCNSMRGDS	•	-0.39%	-0.76%	-2.91%	-3.67
NGXOILGAS	4	0.32%	-0.24%	-4.77%	40.29
NGXINS	4	0.92%	-0.96%	-4.13%	-18.41
NGXINDUSTR	4	1.14%	5.43%	11.90%	-1.19
NGX-ASI	4	0.16%	1.04%	-8.49%	5.02

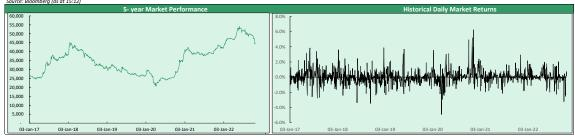
African & Regional Markets		Today	WtD	YtD	P/E
Ghana	-	0.00%	4.02%	-11.88%	5.24x
Egypt	4	0.75%	2.72%	-11.68%	6.95x
Nigeria	4	0.16%	1.04%	5.02%	9.14x
Kenya	4	1.04%	0.30%	-22.70%	6.84x
South Africa	1	1.39%	1.87%	-9.42%	9.57x
Frontier Market	4	1.23%	0.62%	-26.65%	8.30x
Emerging Market	4	0.21%	-2.37%	-31.45%	9.42x
Developed Market	4	1.98%	3.71%	-25.43%	12.21x

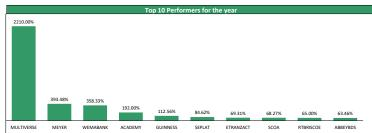
	Top Gainers for the day							
No	Stock	Price	%∆	Year Hi	Year Lo	YtD Returns		
1	MULTIVERSE	4.62	10.00%	4.62	0.20	+2210.00%		
2	RTBRISCOE	0.33	10.00%	0.94	0.20	+65.00%		
3	UPL	1.79	9.15%	3.15	1.50	-39.12%		
4	FTNCOCOA	0.29	7.41%	0.40	0.27	-25.64%		
5	AIICO	0.58	5.45%	0.84	0.52	-17.14%		
6	GEREGU	116.00	5.45%	120.90	110.00	+16.00%		
7	FIDELITYBK	3.80	3.26%	4.05	2.50	+49.02%		
8	BUACEMENT	70.00	2.64%	74.25	47.85	+4.40%		
9	OANDO	4.40	2.33%	6.44	4.30	-0.45%		
10	HONYFLOUR	2.35	1.29%	4.02	1.94	-30.88%		

		Top Losers for the day							
ś	No	Stock	Price	%∆	Year Hi	Year Lo	YtD Returns		
_	1	CUTIX	2.01	-6.51%	3.00	1.90	-23.86%		
	2	JAIZBANK	0.91	-6.19%	0.99	0.58	+62.50%		
4	3	DANGSUGAR	15.35	-5.83%	18.30	15.30	-11.78%		
(	4	SOVRENINS	0.25	-3.85%	0.29	0.23	-16.67%		
(	5	STERLNBANK	1.50	-3.85%	1.73	1.40	-0.66%		
(	6	ACCESSCORP	7.70	-3.75%	10.40	7.50	-17.20%		
(	7	CHAMS	0.26	-3.70%	0.33	0.20	+18.18%		
(	8	JAPAULGOLD	0.27	-3.57%	0.45	0.21	-30.77%		
(	9	CHAMPION	3.30	-1.49%	4.85	1.87	+40.43%		
:	10	FBNH	9.10	-1.09%	12.40	8.40	-20.18%		









## **Contact Information**

Brokerage Services	Capital	Wealth Management	Research	Registrars	Group Business Development	Client Services
+234 905 569 0627	+234 806 022 9889	+234 803 301 3331	damilareojo@meristemng.com	+234 802 321 0561	saheedbashir@mersitemng.com +234 802 454 6575 Ifeomaogalue@meristemng.com +234 802 394 2967	adefemitaiwo@meristemng.com +234 803 798 3762

## IMPORTANT INFORMATION: DISCLAIMER

Meristem Securities Limited ("Meristem") equity reports and its attendant recommendations are prepared based on publicly available information and are meant for general information purposes only and it may not be reproduced or distributed to any other person. All reasonable care has been taken to ensure that the information contained herein is not misleading or untrue at the time of publication

Meristem can neither guarantee its accuracy nor completeness as they are an expression of our analysts' views and opinions.

Meristem and any of its associated or subsidiary companies or the employees thereof cannot be held responsible for any loss suffered by relying on the said information as this information as earlier stated, is based on publicly available information, analysts' estimates and opinions and is meant for general information purposes and should not be construed as an offer to buy or sell or a solicitation of an offer to buy or sell securities or any financial instruments. The value of any investment its subject to fluctuations, i.e. may fall and rise. Pasts performance is no guide to the future. The rate of exchange between currencies may cause the value of investment to increase or diminish. Hence investors may not get between the past of the subject to fluctuations, i.e. may fall and rise. Pasts performance is no guide to the future. The rate of exchange (The Net Sectoral Road, Moy, 1), and the subject to fluctuations, i.e. may fall and rise. Pasts performance is no guide to the future. The value of investment to increase or diminish. Hence investors may not get exchange (The Net Sectoral Road, Moy, 1), and the value of investment to increase or diminish. Hence investors may not get exchange (The Net Sectoral Road, Moy, 1), and the value of investment to increase or diminish. Hence investors may not get exchange (The Net Sectoral Road, Moy, 1), and the value of investment to increase or diminish. Hence investors may not get exchange (The Net Sectoral Road, Moy, 1), and the value of investment to increase or diminish. Hence investors may not get exchange (The Net Sectoral Road, Moy, 1), and the value of investment to increase or diminish. Hence investors may not get exchange (The Net Sectoral Road, Moy, 1), and the value of investment to increase or diminish. Hence investors may not get exchange (The Net Sectoral Road, Moy, 1), and the value of investment to increase or diminish. Hence investors may not get exchange (The Net Sectoral Road, Moy, 1), and the value of investment to investment to increase or diminish ma

© Meristem Securities Limited 2022